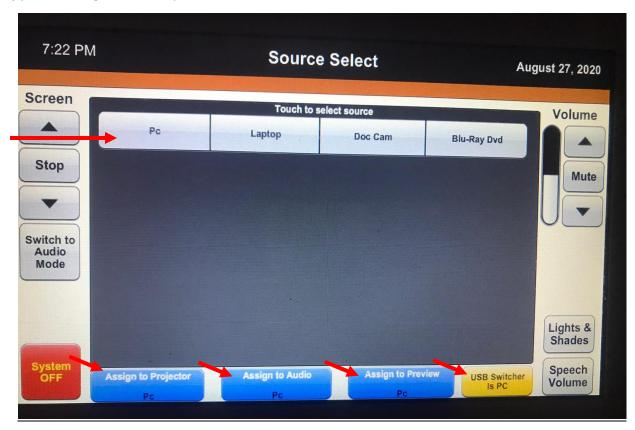
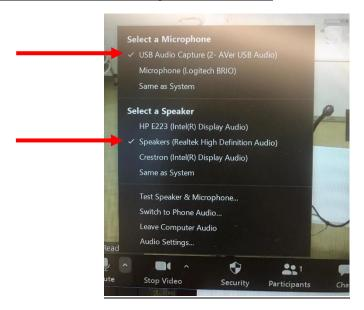
Classroom Instructions for PC Users- AIC 131

If you are using the PC all inputs should be set to PC on Crestron



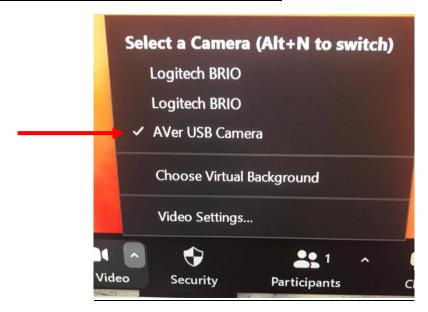
If Using PC What Your Zoom Audio Settings Should Be Set To



Room sound will come out of the speaker shown in the image below.



If Using PC What Your Zoom Video Settings Can Be Set To

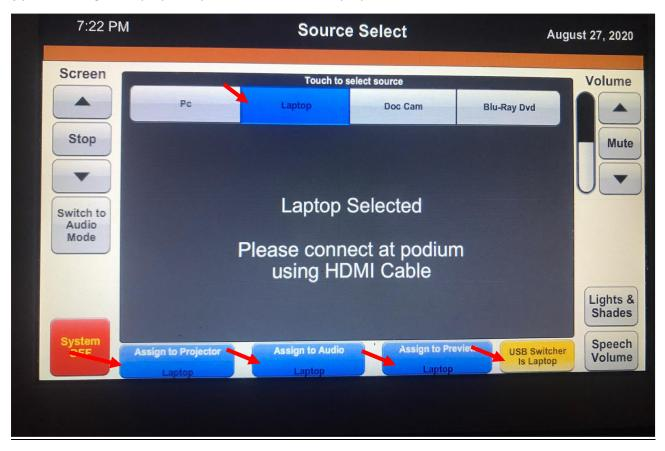


1st Logitech Brio/Huddly = Podium Cam 2nd Logitech Brio/Huddly = Classroom Cam

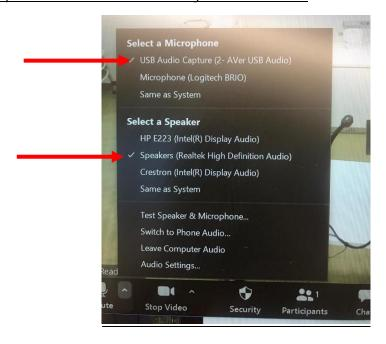
Aver USB Cam = Doc Cam

Classroom Instructions for Laptop Users- AIC 131

If you are using the Laptop all inputs should be set to Laptop on Crestron



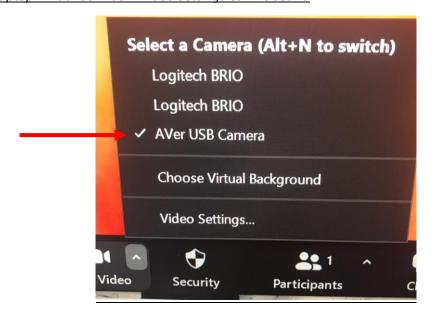
If Using Laptop What Your Zoom Audio Settings Should Be Set To



Room sound will come out of the speaker shown in the image below.



<u>If Using Laptop What Your Zoom Video Settings Can Be Set To</u>



1st Logitech Brio/Huddly = Podium Cam 2nd Logitech Brio/Huddly = Classroom Cam

Aver USB Cam = Doc Cam