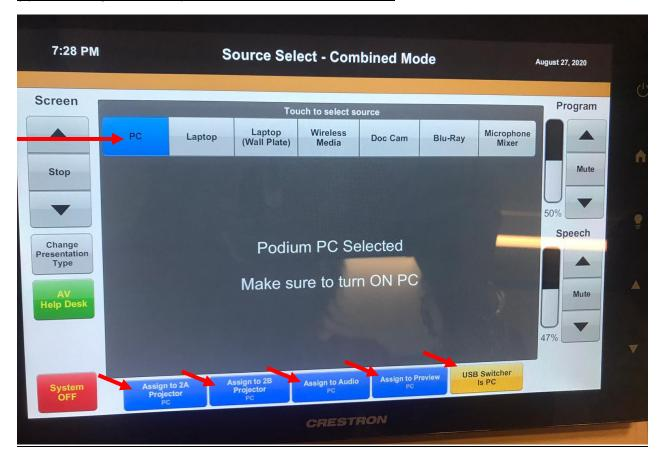
## Classroom Instructions for PC Users- FSC 2A/B

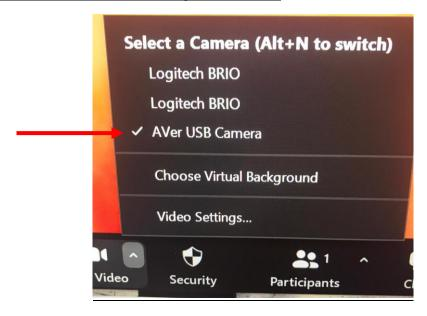
If you are using the PC all inputs should be set to PC on Crestron



If Using PC What Your Zoom Audio Settings Should Be Set To



## If Using PC What Your Zoom Video Settings Can Be Set To

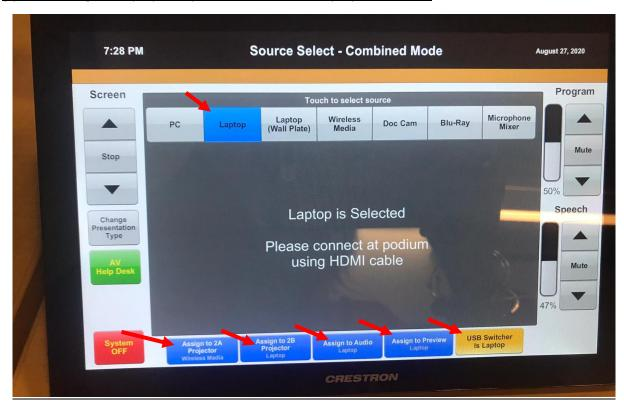


1<sup>st</sup> Logitech Brio/Huddly = Podium Cam 2<sup>nd</sup> Logitech Brio/Huddly = Classroom Cam

Aver USB Cam = Doc Cam

## Classroom Instructions for Laptop Users- FSC 2A/B

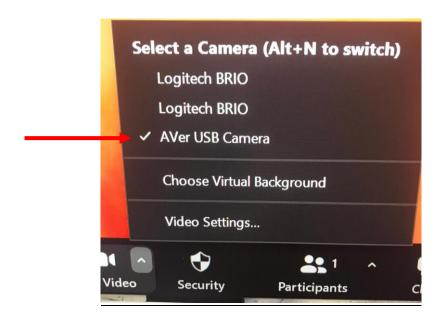
If you are using the Laptop all inputs should be set to Laptop on Crestron



<u>If Using Laptop What Your Zoom Audio Settings Should Be Set To</u>



If Using Laptop What Your Zoom Video Settings Can Be Set To



1<sup>st</sup> Logitech Brio/Huddly = Podium Cam 2<sup>nd</sup> Logitech Brio/Huddly = Classroom Cam

Aver USB Cam = Doc Cam